

ROITHNER LASERTECHNIK GMBH

WIEDNER HAUPTSTRASSE 76 TEL. +43 | 586 52 43 -0, FAX. -44 IO40 VIENNA AUSTRIA
OFFICE@ROITHNER-LASER.COM



RLT1030-100GS

- Laser Diode
- 1030 nm, 100 mW
- Single Mode
- 9 mm TO-Can, Flat Window





Description

RLT1030-100GS is an IR Fabry Perot laser diode, typically emitting at 1030 nm. It features an emitter with **single transverse mode** emission and wide operating temperature range.

RLT1030-100GS is supplied in a 9 mm TO-Can package with an integrated PD.

Maximum Rating (TCASE = 25°C)

Downwater	Cumb al		Heit	
Parameter	Symbol	Min.	Max.	Unit
Reverse Voltage	V_{R}			V
Operating Temperature	T_{OPR}	- 50	+ 50	°C
Storage Temperature	T _{STG}	- 50	+ 85	°C
Soldering Temperature (max. 3s)	T_{SOL}		+ 260	°C

Electro-Optical Characteristics (TCASE = 25°C)

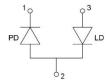
Parameter		Symbol	Values			11-26
			Min.	Тур.	Max.	Unit
Peak Wavelength		λp	1025	1035	1045	nm
Spectral Width (FWHM)		$\Delta \lambda$		3	5	nm
Output Power		Po	90	100	110	mW
Emitter Size		Α	3.0 x 1.0			μm
Threshold Current		<i>I</i> th		50	70	mA
Operating Current		/ F		270	300	mA
Operating Voltage		V _F		1.5	2.5	V
PD Current		/ PD	0.07			mA
PD Reverse Voltage		V_{PDR}				V
Slope Efficiency		η				mW/mA
Beam Divergence (FWHM)	parallel	θŢ	25	30	35	deg
	perpendicular	ΘИ	8	10	12	deg
Off Axis Angle		$\Delta \alpha II \ x \Delta \alpha^{\perp}$			<±3	deg.
Position Accuracy		$\Delta X, \Delta Y, \Delta Z$			±100	μm
Rise Time		tr		0.5		ns

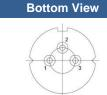


www.roithner-laser.com

Electrical Connection

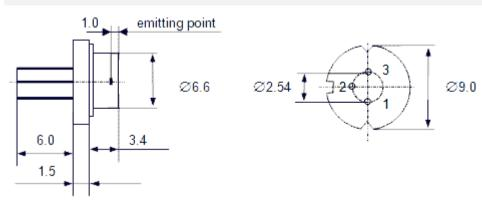
Pin Configuration*				
PIN#	Function			
1	PD Cathode	PI		
2	LD Cathode, PD Anode			
3	LD Anode			





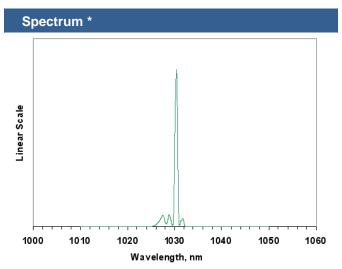


Outline Dimension



All dimensions in mm

Performance Characteristics



^{*} sample

www.roithner-laser.com 2

^{*} subject to change



ROITHNER LASERTECHNIK GMBH

WIEDNER HAUPTSTRASSE 76 TEL. +43 I 586 52 43 -0, FAX. -44

IO40 VIENNA AUSTRIA OFFICE@ROITHNER-LASER.COM



Precautions

Safety

Caution: Laser light emitted from any laser diode may be harmful to the human eye. Avoid looking directly into the laser diode's aperture when the diode is in operation.

Note: The use of optical lenses with this laser diode will increase eye hazard



ATTENTION
STATIC SENSITIVE DEVICES
HANDLE ONLY AT
STATIC WORK STATIONS

ESD Caution

Always do handle laser diodes with extreme care to **prevent electrostatic discharge**, the primary cause of unexpected diode failure. To prevent ESD related failures we strongly advise to always **wearing wrist straps**, and **grounding all applicable work surfaces**, when handling laser diodes



We strongly advise to only operate this laser diode with a current source. The current of a laser diode is an exponential function of the voltage across it. **Usage of current regulated drive circuits is mandatory**.

Laser diodes may be damaged by excessive drive currents or switching transients

It is advised, to operate the laser diode at the lowest temperature possible, and to never exceed maximum specifications as outlined in the datasheet. Device degradation will accelerate with increased temperature. Proper heat sinking will greatly enhance stability and life-time of the laser diode.

© All Rights Reserved

The above specifications are for reference purpose only and subjected to change without prior notice

www.roithner-laser.com 3